

Watch~! You don't know~?

MISHIRAN GUIDE



1F TSUTENKAKU's First-ever Ceiling Mural First, go down to

通天開展望台入口

the basement floor connecting to WAKUWAKU LAND!! To get to the TSUTENKAKU observatory, go down the stairs from the independent entrance to the underground "WAKUWAKU LAND!! Now, it's the beginning of an interesting observation experience.

LAND

2F Under Floor (

Lots of interesting souvenirs!

"Kinnikuman Project" Archives Corner

The Kinnikuman generation should not miss it! Re-live the excitement of that righteous hero!

It is the 100th anniversary project of the New World The "Archive Corner" exhibits records and materials of the Kinnikuman Project. The romance of a man is in the air.

> TSUTENKAKU o-mikuji fortune slips

> > JAN JAN TOWN hilariously recreates

the Shinsekai of days gone by.

Rub the chess piece

as vou make a

wish-it will come true!

B1_F

WAKUWAKU

キョロちゃんの あかのおかいほん

TSUTENKAKU's first-ever ceiling mural has been recreated with the completion of seismic isolation renovations!! As part of "NEXT 210 (Two-Ten)" initiatives for

our future in 210 years, the four supporting pillars of TSUTENKAKU TOWER have been fitted with seismic isolation rubber to improve earthquake resistance. At the same time the renovation work was carried out, this mural ceiling was recreated.The mural is also illuminated at nighttime.

Bringing together antenna shops of major Kansai region

food manufacturers, TSUTENKAKU WAKUWAKU LAND

has opened, and is being met with resounding popularity

every day! What is more, you pass through WAKUWAKU LAND to get to the counter to buy tickets for

> Pâtissier Kyoro-char

Billiken Gate

Observation Elevator Hall)

the TSUTENKAKU Observation Platform.

Kapusuke

Passageway to trains Billiken's "Mouth of Truth"

Get off the tubular elevator here and proceed to the observation elevator.

Promotion Chess Piece

Nighttime Illumination

Awsomen

Welcome to TSUTENKAKU TOWER!

TSUTENKAKU, the symbol of Naniwa' towers over the town of Shinsekai, Osaka. Not just the exterior, but every corner inside the tower has been remodeled. Now it's the hottest spot around, offering excitement every day. Filled with thrills and laughter, enjoy the top of TSUTENKAKU TOWER over and over again.

Have a great time!





On the 2nd Floor you can get yourself an Official Guide!



ISUTENKAK

paper craf

3F Top Floor



Hang on! Now were suddenly travelling 100 years back in time!? This is a permanent exhibition area that is worth seeing. It's like a museum. Exhibits include dioramas, videos, and photographs of the Shinsekai, TSUTENKAKU, and LunaPark (opened in 1912) about 100 years ago. The history of Glico, the history of collaboration between TSUTENKAKU and Glico, and the behind-the-scenes story behind the development of Pocky are also on display.



TTTTTTT

TSUTENKAKU TOWER!!

Welcome

to

History of G



Imitated the Arc de Triomphe and the Eiffel Tower in Paris Birth of the 1st TSUTENKAKU TOWER

TSUTENKAKU 100 & the

was rebuilt in 1956.

generation disappeared.

Co., Ltd. was started

with investment from

This led to the birth of

the second generation.

local people.

Triggered by local voices to restore **ÍSUTENKAKU**

Birth of the 2nd TSUTENKAKU TOWER

the reconstruction of Shinsekai, Second generation

The following year, in 1955, Tsutenkaku Kanko

The second TSUTENKAKU TOWER under construction

TSUTENKAKU TOWER DATA

the disappearance of TSUTENKAKU, TOWER.

TSUTENKAKU

The current second TSUTENKAKU.

It was 13 years after the first

In 1954, the board members

of the Shinsekai Federation of

Towns set up a founding office

in response to local voices for

which had become lonely after

108m

100m

75m

R5F 94.5m

5F 87.5m

boarding gate

22m above grour

The first TSUTENKAKU, which was built together with Luna Park in 1912, is shaped like the Arc de Triomphe in Paris with the upper half of the Eiffel Tower on top, and is connected to Luna Park by a red ropeway.It was truly a "new world" First generation TSUTENKAKU that fascinated people.



an entrance fee of 5 sen, was also very crowded. However, in 1943(Showa 18), the movie theater at my feet caught fire

and was demolished, and the original TSUTENKAKU disappeared una Park full of people

Time from closest train station

- Approx. 3 minutes' walk from Ebisucho Station on the
- Approx. 6 minutes' walk from Dobutsuen-mae Station • Approx. 6 minutes' walk from Shin-Imamiya Station on
- Approx. 10 minutes' walk from Shin-Imamiya Station on

Traveling time from major stations on the Osaka Metro Midosuji Line

- Approx. 30 minutes from Shin-Osaka Station
- Approx. 12 minutes from Tennoii Station

By Car

Tsutenkaku Kanko Co.. Ltd.

1-18-6 Ebisu-higashi, Naniwa-ku, Osaka City, Japan 556-0002 TEL06-6641-9555 FAX06-6641-9559 [Opening hours]10:00 am to 8:00 pm (Last admission 7:30pm) Open all year round



[Opening hours] 10:00 am to 7:30 pm [Official Site] www.tsutenkaku.co.jp

These are Naniwa's Power Spots!!

people in the know. Bring along your special someone and boost your good

Finally! The Golden Observation Platform!!

Take the tubular elevator from TSUTENKAKU WAKUWAKU passageway decorated like the inside of a Hankai Tram carriage JAN TOWN to the observation elevator to the 5th Floor.

Special Outdoors Observation Platform: Tembo Paradise R5F

After checking in at the information counter on the 5th floor (separate fee), climb the stairs to go outside. Experience the thrill and excitement. The protruding observatory "TIP THE TSUTENKAKU" has a transparent floor (12m) at the tip.You can enjoy the feeling of floating in the air.

[Opening hours] 10:00 am to 7:50 pm (Last admission 7:30 pm)


DIVERS

WALK

R3F DIVE&WALK

Experience the thrill and exhilaration! An attraction with a panoramic view of Osaka!

After circling the rooftop of the intermediate observatory (26 meters above ground) with an athletic experience, visitors can enjoy a thrilling dive from 40 meters above ground! Diving while looking down on the Shinsekai cityscape will relieve "much" of your accumulated stress



[Opening hours]10:00 am to 8:00 pm (Last admission 7:15 pm)

JER Golden Observation Platform

The 3rd-generation Biliken-san is a handsome blond guy Celebrating the Shinsekai 100th Year Anniversary, Biliken III ascended the throne in the Billiken Shrine what should invisite and the topmost floor of the TSU ITCH WALL Should invisit for? on the topmost floor of the TSUTENKAKU TOWER.

Visit the Eight Deities of Good Fortune Combining Billiken-san and the Seven Deities of Good Fortune, these are the most powerful Eight Deities of Good Fortune possible!

Billiken-san, the Deity of Good Fortune who will grant Everything any wish-business prosperity, examination success, happy marriage, etc.-has been joined by the Seven Deities of Good Fortune, so you can now visit the most powerful Eight Deities of Good Fortune possible!

and shiny Hotei

4F Light Observation Platform

For some reason, Osaka-ites love "sparkly things. At nighttime, the Light Observation Platform on the 4th Floor transforms into an exiting "Disco-Fever" observation platform with colorful lighting and mirror balls.

How about enthusiastically sharing your and everyone's hopes for an invigorated Osaka here on this spectacular observation platform!



ALL INF





Enjoy various lighting patterns



harge

TOWER SLID



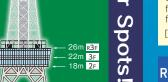


A 60m-long sensory slide that slides from 22m above ground to the first basement floor (-4.5m above ground) in about 10


of the EV Tower (with an inclination of about 30 degrees). The slope part uses a stainless steel tube ceiling with excellent weather resistance and a transparent heat-shielding polycarbonate plate. In addition, there is a service that allows you to download videos of the run from the monitor next to the landing! Come on, let's slide slide and slide while looking up at TSUTENKAKL







.



— TIP THE TSUTENKAKU

92.5m

Increa

ົດ

Ô

6

ur

G

Ō

ŏ

ŏ

Luc

ト